

Key Features

- Neon, LED, mains LED or filament lamp
- Bezel sizes from 6.7 to 16.3mm diameter
- Red, amber, green, blue and clear lenses
- Red, yellow, green, blue and white LEDs
- Wide choice of styles

Colours and voltages:







Red, Yellow, Green, Blue, White 2.0/2.2V Resistors for other voltages available.



Red, Yellow, Green, Blue, White 110-230V ac operation.



Available with Red, Amber, Green, Clear or Blue lenses 6V, 12/14V, 24/28V.

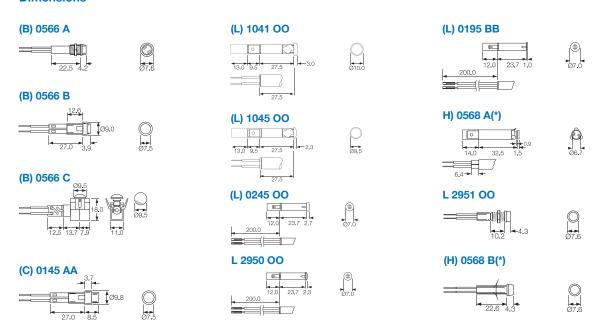


Terminal	Туре	Sealed	Illumination	Colour	Voltage	Options
B 2.8	(B) 0566 A	6.0 2.0 max page 6	-0- +-	Neon & Filament R Red	1 LED Resistor	C Chrome Bezel Finish
B 2.8 = L =	(B) 0566 B	6.0 2.0 max	-0- *	A Amber G Green	3 250V Neon	
B 2.8 🗀 L 🚉	(B) 0566 C	6.0 2.0max	-0- ÷	B Blue (Special Order)	4 6Vdc LED 5 12Vdc LED	
C 6.3	(C) 0145 AA	5.8 5.8 3.0max page 6	- ⊕ - + + -⊗-	Clear	6 24Vdc LED	
L E	(L) 1041 OO	6.3 6.3 6.3 page 6	-⊗- -⊕- -⊗-	Red Y	12/14V Filament 8 24/ 28V Filament	
L E	(L) 1045 00	6.3 10.0max page 6	-0- 	G Green B Blue	9 125/250Vac LED	



Terminal	Туре	Sealed	Illumination	Colour	Voltage	Options
L E	(L) 0245 OO	7.1 6.3 max page 6	⊕ * * -⊗-	Neon & Filament R Red	1 LED Resistor 2 125V Neon	C Chrome Bezel Finish
L E	L 2950 OO	8.0 0.8-1.6 page 6	-⊕- -€- -⊗-	Amber G Green	3 250V Neon	
L	(L) 0195 BB	8.0 ** 0.8-3.0 page 6	-⊗-	B Blue (Special Order) C Clear	4 6Vdc LED 5 12Vdc LED	
L E	L 2951 OO	8.0 0.8-1.6 page 6	-⊕- * * -⊗-	LED	6 24Vdc LED 7 12/14V Filament	
L E-H 4.8	H) 0568 A(*)	8.0 0.8-3.5 page 6	- ⊕ - # -⊗-	Red Y Yellow	8 24/ 28V Filament	
H 4.8	(H) 0568 B(*)	8.0 0.8-3.5 page 6	⊕- 1 -⊗-	G Green B Blue	125/250Vac LED	

Dimensions



Indicator Lights

Neon, LED and Filament Lamp



Key Features

- Neon, LED, mains LED or filament lamp
- Bezel sizes from 6.7 to 16.3mm diameter
- Red, amber, green, blue and clear lenses
- Red, yellow, green, blue and white LEDs
- Wide choice of styles

Colours and voltages:



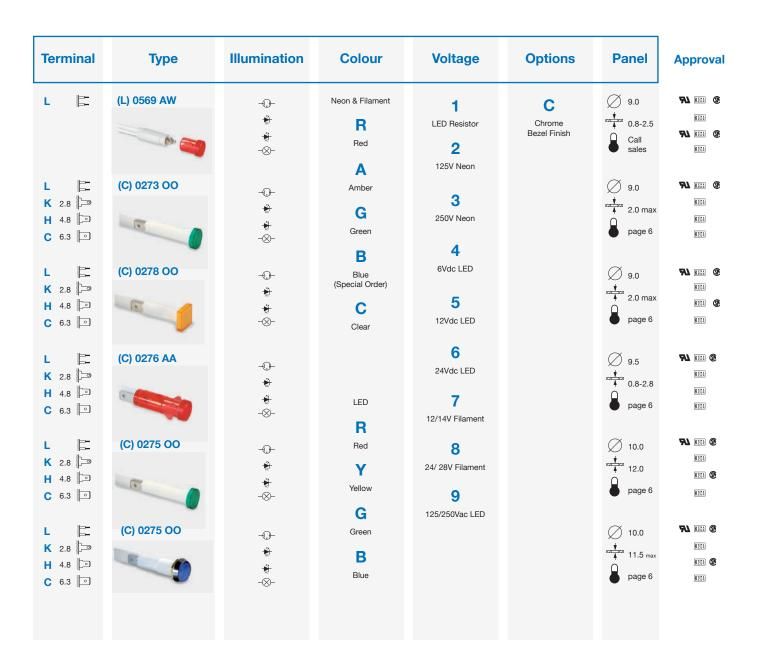
Available with Red, Amber, Green or Clear lenses 100/130V (marked 110V), 200/250V (marked 230V)



Red, Yellow,
Green, Blue,
White
2.0/2.2V
110-230V ac
Resistors for other voltages available.
Red, Yellow,
Green, Blue,
White
110-230V ac
operation.



Available with Red, Amber, Green, Clear or Blue lenses 6V, 12/14V, 24/28V.





Terminal	Туре	Illumination	Colour	Voltage	Options	Panel	Approval
L	(C) 0276 OO	-⊕- # # -⊗-	Neon & Filament R Red	1 LED Resistor 2 125V Neon	C Chrome Bezel Finish	2.8 max	71 KEED & KEED & 71 KEED &
L	(C) 0277 OO	⊕ * * -⊗-	Amber G Green	3 250V Neon		10.0 12 max page 6	KEDD (KEDD) KEDD
L	(C) 0273 LL	-⊕- ** ** -⊗-	Blue (Special Order) C Clear	6Vdc LED 5 12Vdc LED		10.0 10.0 10.6-2.0 page 6	PAL KESS SE KESS SE KESS
L	(C) 2820 OO	-⊕- #- -⊗-	LED R	6 24Vdc LED 7 12/14V Filament		12.0 0.75-2.0 page 6	PAL KESA © KESA KESA
L	(C) 2821 OO	-⊕- #- #- -⊗-	Red Y Yellow	8 24/ 28V Filament 9 125/250Vac LED		12.0or12. ot2.0 e0.8-2.5 e1.7 e1.1-2.5 page 6	7 71 KEE &
L	(C) 0586 OO	-⊕- *± -⊗-	Green B Blue			12.5	FAL (KESS (\$)) (KESS (\$))
Dimensions (L) 0569 AW (L) 0569 AW (C) 0273 OO	012.0) 0275 OO 0 22.8 1.6 014.5		23.5 + 3.5 12.0 Sq.			
(C) 0278 OO	(C	c) 0276 OO	(C) 282	33.0 -4.0 012.0 33.7 -21 00 21 00 2.5 -3.0 013.3			
(C) 0276 AA	(0	c) 0277 OO	(C) 058	86 OO			

Indicator Lights

Neon, LED and Filament Lamp



Key Features

Neon, LED, mains LED or filament lamp

- Bezel sizes from 6.7 to 16.3mm diameter
- Red, amber, green and clear lenses
- Red, yellow, green, blue and white LEDs
- Wide choice of styles

Colours and voltages:



Available with Red, Amber, Green or Clear lenses 100/130V (marked 110V), 200/250V (marked 230V)



Red, Yellow,
Green, Blue,
White
2.0/2.2V
Resistors for
other voltages
available.

Red, Yellow,
Green, Blue,
White
110-230V ac
operation.



c E



Available with Red, Amber, Green, Clear or Blue lenses 6V, 12/14V, 24/28V.

Terminal	Туре	Illumination	Colour	Voltage	Options	Panel	Approval
L	(C) 2870 OO	-⊕- #- -⊗-	Neon & Filament R Red	1 LED Resistor 2 125V Neon	C Chrome Bezel Finish	12.7 0.75-2.0 Page 6	Ktta G
L	C) 0589 OO	-⊕- * * -⊗-	Amber G Green	3 250V Neon		12.7 0.8-1.5 page 6	REGALETICAL CONTROL OF THE CONTROL O
LE	L 0081 00	- ⊕ - * * -⊗-	Blue (Special Order) C Clear	5 12Vdc LED		12.7 9.5 page 6	REGAL
L	(C) 0177 00	-⊕- * * -⊗-	LED R	6 24Vdc LED 7 12/14V Filament		12.7 † 12.0max page 6	KIGA SE
K 2.8 H 4.8 C 6.3	(C) 0067 OO	-⊕- #- -⊗-	Y Yellow	8 24/ 28V Filament 9 125/250Vac LED		12.7 1.14max page 6	KIGA KEGA
C 6.3	(C) 0180AA	- ⊕- ** -⊗-	Green B Blue			12.7 19.0 max page 6	RES S



Terminal	Туре	Illumination	Colour	Voltage	Options	Panel	Approval
L E C 6.3	(C) 0180BB	- ⊕ - ** -⊗-	Neon & Filament R Red	1 LED Resistor 2 125V Neon	C Chrome Bezel Finish	13.5 0.9-1.14 page 6	KEEA SE
L	(C) 0579 OO (C) 1092	-⊕- * * -⊗-	A Amber G Green B Blue (Special Order) C Clear	3 250V Neon 4 6Vdc LED 5 12Vdc LED		14.0 2.5 max page 6 19.0 4.0max page 6	MICH SE
			RRed Y Yellow G Green B Blue	6 24Vdc LED 7 12/14V Filament 8 24/ 28V Filament 9 125/250Vac LED			

Dimensions

(C) 2870 OO



C) 0589 OO

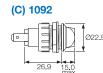








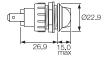




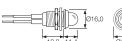








L 0081 OO

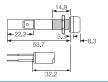








(C) 0177 OO





(C) 0180BB





(C) 0579 OO







Key Features

- Neon, LED, mains LED or
- Bezel sizes from 6.7 to 16.3mm diameter
- Red, amber, green and clear lenses
- Red, yellow, green, blue and white LEDs
- Wide choice of styles

Colours and voltages:



Available with Red, Amber, Green or Clear 100/130V (marked 110V), 200/250V (marked 230V)



Green, Blue, White 2.0/2.2V Resistors for other voltages available.



White 110-230V ac operation.



Available with Red, Amber, Green, Clear or Blue lenses 6V, 12/14V, 24/28V.

Terminal	Туре	Illumination	Colour	Voltage	Options	Panel	Approval
H 4.8 C	Type H 0581 AY L 0234 OO L 0233 OO	### Comparison ### Compariso	Neon & Filament R Red A Amber G Green B Blue (Special Order) C Clear LED R Red Y	Voltage 1 LED Resistor 2 125V Neon 3 250V Neon 4 6Vdc LED 5 12Vdc LED 6 24Vdc LED 7 12/14V Filament 8	C Chrome Bezel Finish	Panel 18.2/18.3	77 (6)
			Yellow G Green B Blue	24/ 28V Filament 9 125/250Vac LED			

Dimensions

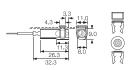
H 0581 AY



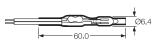




L 0234 OO



L 0233 OO



Neon tube, resistor and flexible lead assembly, protected by "shrunk on" transparent sleeving.

Indicator Lights
To match 8500, 8600, R13, 1500, 1550, 5500, 8300 and 7000 switches



Key Features

- Indicator lights
- Neon or filament lamp
- O Bezel sizes from 6.7 to 16.3mm diameter
- Red, amber green and clear
- Red, amber and green filament lamps
- Styles to match rocker and push switches

Colours and voltages:

Neon Available with Red, Amber, Green or Clear lenses 100/130V (marked 110V), 200/250V (marked 230V)

Filament lamp Available with Red, Amber or Green lenses 6V, 12/14V, 24/28V

Terminal	Туре	Illumination	Colour	Voltage	Options				Panel		
H 4.8	(C) 0276 OO	-⊕-	Neon & Filament	LED Resistor 2 125V Neon	C Chrome Bezel Finish	Body Code B	Panel Thickness 0.75-1.25 1.25-2.0 2.0-3.0		12.9/13.0 12.9/13.0 12.9/13.0	21.0	X
H 4.8 T	(C) 0277 00	-⊕ -⊗-	A Amber G Green	3 250V Neon		Body Code B	Panel Thickness 0.75-1.25 1.25-2.0 2.0-3.0		12.9/13.0 12.9/13.0 12.9/13.0	21.0	X
H 4.8	(C) 0273 LL	-⊕-	Blue (Special Order)	5 12Vdc LED				ckness up to 3.0		2.2	Ø23.0
C 6.3 H 4.8 K 2.8 T U	(C) 2820 OO	-⊕- #- -⊗-	C Clear LED	6 24Vdc LED 7 12/14V Filament		B L R	Cut- Y 12.2/12.3 11.0/11.1 11.0/11.1 14.0/14.1 11.5/11.6	X 27.2/27.3 30.0/30.1 30.0/30.1 28.5/28.6 28.5/28.6	Y X 14.0 30. 14.0 31. 17.0 31. 14.0 30.	2 4 9 5	X
C 6.3	(C) 2821 OO	-⊕- * 1 -⊗-	Yellow G	8 24/ 28V Filament 9 125/250 Vac LED		B L R	Cut- Y 22.3/22.4 22.1/22.2 22.1/22.2 23.0/25.4 22.3/22.4	27.2/27.3 30.0/30.1 30.0/30.1 28.4/28.5 24.5/28.5	Flange Y 25.0 30. 25.0 33. 25.0 32. 28.9 33. 25.0 30.	2 4 0 2	
C 6.3 TH 4.8 TH	(C) 0586 OO	-⊕-	B Blue	vac LED		Body Code	Cut-out Ø25.0/25.2	Ø28.0	20.0 30.	25.0/25.2	Ø28.0

Approvals

(C) 0276 OO N E (C) 2821 OO N KESS S

(C) 0277 OO N KESS S

(C) 2820 OO N K 65 6

Low Voltage Lampholders



Key Features

Colours and voltages:

- O Up to 50V
- Red, Amber, Green, Blue and Clear
- C Linestra/Philinea lamp holder

These lampholders are suitable for up to 50V max. Bulbs will be supplied (dependent on order quantity) if a voltage is specified.

Colours - Red, Amber, Green, (Clear & Blue, check availability).

Terminal	Туре	Sealed	Illumination	Colour	Voltage	Options	Panel
T	T0061 OO (LES)	S Sealed	N Neon	Neon & Filament R Red	1 LED Resistor	C Chrome Bezel Finish	9.5 0.9-1.14
c 🗈	(C) 0277 OO		L DC LED	A Amber	125V Neon 3 250V Neon		12.7
T 6.3	(C) 0273 LL		M Mains AC LED	Green B Blue (Special Order)	4 6Vdc LED		☐ T85✓ 12.7
			F Mains AC LED	C Clear	5 12Vdc LED		9.6max T85
T	(C) 2820 OO			Red	24Vdc LED 7 12/14V Filament		12.7 9.6max
S OF	(C) 2821 OO			Y Yellow	8 24/ 28V Filament		
				Green B Blue	9 125/250Vac LED		☐ T85

T0061 OO (LES)









(C) 2820 OO



(C) 0273 LL



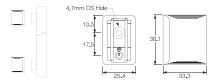


(C) 0277 OO





(C) 2821 OO



Low Voltage Lampholders



Approval



Key Features

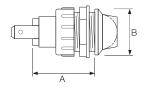
- O Up to 50V
- MES or MBC bulb
- C Flat and domed lens
- O Brass or nylon bodies
- Red, Amber, Green, Blue and Clear lenses

Approvals and specifications

Bulbs will be supplied (dependant on order quantity) if a voltage is specified. These lampholders are suitable for up to 50V max.

Colours - Red, Amber, Green, (Clear & Blue, check availability). Brass bodies have polished chrome finish.

Dimensions and Options



F0445 MO P.V.C. Insulating terminal cover.



Terminal	Туре	Sealed	Colour	Bulb Voltage	Options	Panel	Lens
C 9.1 6.3 x 0.8	1090 MES (E10) 1091 MBC (BA9s) (C and S Terminals	S Sealed	R Red Y Yellow G Green B Blue C Clear	6 6V 12 12V 24 24V Max of 50V	C Chrome Bezel Finish	The late	F Flat V MES (E10)
Solder Solder Solder	only)					Panel Hole Body Dim Dim Dim A B	L No lens

LED Lamps and LED Lampholders LED Lampholders can be supplied with or without LEDs



Key Features

Colours and voltages:

○ LED lampholders

Colours: Red, Yellow, Green and Blue LEDs (High Intensity is standard. Option of extra super bright).

Supplied with or without LEDs

Black or Chrome finish

Voltages: LEDs are available for direct connection to 2.0/2.2V or 12Vdc

For other voltages contact sales.

Terminal	Туре	Sealed	Body Colour	LED Colour	Voltage	Panel Cutout	Approval	Dimensions
W LED fitted A LED not fitted T L LED & Wires fitted	(W) 1047 OO	S Sealed	B Black - Blank	R Red Y Red	1 LED Resistor 4 6Vdc LED	6.3 6.3max		14.5 */- 0.36
W LED fitted A LED not fitted TT L LED & Wires fitted	(L) 1048 OO			Green B Blue	12Vdc LED 6 24Vdc LED	8.0 5.5max		2.0
W LED fitted A LED not fitted TT L LED & Wires fitted	(W) 1050 OO					8.0 7.0max T85		12.4 16.9 010.0
W LED fitted TT L LED & Wires fitted	(L) 1035 OA					4.5 0.9-1.6 T85		4.30 1.50 1.50
W LED fitted TT L LED & Wires fitted	(L) 1036 OA					6.0 0.9-1.6		5.85 1.0
W LED fitted TT LED & Wires fitted	(L) 1037 OA					6.35 0.9-1.6		6.15 V

LED Lamps and LED Lampholders Sealed to IP67



Key Features Colours and voltages:

O IP67 front bezel sealing

○ LED lampholders

LEDs

Red, Yellow Green and Blue LEDs.

(High Intensity is standard. Option of extra super

Supplied with or without

Voltages:

O Black or Chrome finish

LEDs are available for direct connection to

2.0/2.2V or 12Vdc.

For other voltages contact sales.

Terminal	Туре	Sealed	Body Colour	LED Colour	Voltage	Panel	Approvals	Dimensions
W LED fitted	(W) 1047 OO	S Sealed	B Black	R Red	1 LED Resistor	8.0 5.5 max	KEMA	(W) 1047 OO
A LED not fitted			– Blank	Y Red	4 6Vdc LED	T85		15.5
L LED & Wires fitted	(L) 1048 OO			G Green	5 12Vdc LED	8.0	KEMA	(L) 1048 OO
ΨΨ				B Blue	6 24Vdc LED	5.5max T85		11.0
W LED fitted	(W) 1050 OO					8.0 7.0max	KEMA	(W) 1050 OO →H+1.0
A LED not fitted						T85		13.4 2.9 0 10.0
L LED & Wires fitted	(W) 1050 OO					8.0 7.0max	KEMA	(W) 1050 OO
ΨΨ						7.0max T85		13.4 2.9 010.0

Properties

O-ring sealing equivalent to IP67, of both the LED to bezel, and bezel to panel is available where shown.

The nylon base mouldings are polarity marked.

Body Material and Finish

Chromed brass or Black oxide coated brass.

Items prefixed 'A' are supplied without LEDs.

LED wires or PVC covered wire leads 125mm min length wires, 6.3mm standard strip. Alternative colours, length and strip available.

Indicator Lights - Sealed to IP67



Key Features

- O IP67 Panel Sealing
- Supplied complete with gaskets/'O' rings
- Neon, LED, mains LED or filament lamp
- Bezel sizes from 7.6 to 22.9mm diameter
- Red, amber, green, blue and clear lenses
- O Red, yellow, green, blue and white LEDs
- O Wide choice of styles

Colours and voltages:



Available with Red, Amber, Green or Clear lenses 100/130V (marked 110V), 200/250V (marked 230V)



Red, Yellow, Green, Blue, 2.0/2.2V Resistors for other voltages available.

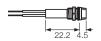


Green, Blue, 110-230V ac operation.



Available with Red, Amber, Green, Clear or Blue lenses 6V, 12/14V, 24/28V.

Terminal	Туре	Sealed	Illumination	Colour	Voltage	Option	Panel Cutout	Approval
L E	(L) 1041 OS	S Sealed	-⊕- ** ** -⊗-	R Red A Amber	1 LED Resistor 2 125V Neon	C Chrome Bezel Finish	6.3 5.3max	KEMA
L E	(L) 0245 OS		- ⊕ - ** ** -⊗-	G Green B Blue	3 250V Neon		7.1	KEMA
L	(C) 0275 OS		-⊕- ** -⊗-	(Special) C Clear	4 6Vdc LED 5 12Vdc LED		10.0 11.15max	KEMA
L	(C) 0277 OS		-⊕- # # -⊗-	R Red	6 24Vdc LED		10.0 † 11.15max	KEWA
L 6.3 C 4.8	(C) 0177 OS		- ○ - * * * -⊗-	Y Yellow G Green	7 12/14V Filament 8 24/ 28V Filament		12.7 11.15max	KEMA
L 6.3	(C) 1092 FFS		-⊕- *8 *8	B Blue W White	9 125/250Vac LED		19.0 4.0 max	KEMA
(L) 1041 OS			(C)	0275 OS		(C) 0177	os	
9.9	4.5		22.2	15.5	3.5	○ -22.2-	3.3 1 2 2 3	



(L) 0245 OS











(C) 0277 OS





(C) 1092 FFS





Indicator Lights - Sealed to IP67



Key Features

- O IP67 Panel Sealing
- Supplied complete with gaskets/'O' rings
- Neon, LED, mains LED or filament lamp
- O Bezel sizes from 7.6 to 22.9mm diameter
- Red, amber, green, blue and clear lenses
- Red, yellow, green, blue and white LEDs

Colours and voltages:

These lampholders are suitable for up to 50V max. Bulbs will be supplied (dependent on order quantity) if a voltage is specified.

Colours - Red, Amber, Green, (Clear & Blue, check availability).

Terminal	Туре	Sealed	Colour	Bulb Voltage	Options	Panel	Approvals	Dimensions	
C 6.3	C1090 FPS (MES)	S Sealed	R Red A Amber	6 6V 12 12V	C Chrome Bezel Finish	19.0 4.0max	KENA	30.2 12.5 max	
C 6.3	C1091 FQS (MBC)		G Green B Blue (Special)	24 24V		7.1 4.6max	KEUR	35,0 12,5 max	
T 🍃	T0062 AOS (Midget flange) Chrome bezel T0063 AOS (LES) Chrome bezel		C Clear			10.0 11.15max	Keur	21.3 9.1	○ ○ ○ 14.7
T Þ	T0062 MOS (LES & Midget flange T0063 MOS (LES)					10.0 11.15max	KEMA	21.3 9.5	Ø14.7

F0445 MOP.V.C. Insulating terminal cover.
For use with C1090 & C1091



General Information



Terms and Conditions of Sale

All orders are accepted subject to our Standard Terms & Conditions. Copies of these are available: www.elektron-technology.com/terms/

Health & Safety

Bulgin proprietary components are designed, manufactured, assessed and tested to comply with good commercial quality and engineering standards. They are safe and reliable in use within the vast majority of normal environments. In the interest of safety, application in certain extreme destructive or unsuitable environments must be avoided. The following restrictions are given as guidance:

- External or wet areas (exposed to rain or spray), except where designated "Sealed"
- Atmospheres designated as "explosive", except where designated "Gas Tight" or "Explosion Proof".
- Highly corrosive atmospheres or subject to contamination by corrosive chemicals. (Avoid the use of corrosive acid soldering flux. Use an approved Electrical Grade).
- Atmospheres containing a high density of abrasive dust (mechanically operated components).
- Contamination with Silicone or Silicone Compounds (switches).
- Areas or levels unprotected from severe impact by heavy bodies moving in close proximity (panel mounted components).
- Extremes of temperatures, beyond the specified limits.
- Electric supply voltage or load current above the published maximum ratings.

General

To ensure electrical safety as far as is reasonably practical, these products should be properly applied, installed and maintained by or under the supervision of competent persons in accordance with good engineering practice.

Dimensions

All dimensions are in millimetres (mm) unless otherwise stated

The CE Marking Directive

Equipment bearing the CE mark is allowed free circulation throughout Europe. The products in this catalogue, when installed correctly, comply with the CE requirements where it relates to them.

The Low Voltage Directive

The Low Voltage Directive 2006/95/EC seeks to ensure that electrical equipment within certain limits both provides a high level of protection for European citizens and enjoys a single market in the European Union. Where applicable, Bulgin products comply with the requirements of this directive.

RoHS

These European Directives introduced environmental responsibilities for electrical and electronics equipment manufacturers. The RoHS (Restriction of use of certain Hazardous Substances) regulation (Directive 2002/95/EC) came into force July 2006. The WEEE (Waste Electrical and Electronic Equipment) regulation (Directive 2002/96/EC), came into force January 2007.

The RoHS directive effectively bans the use of certain chemicals, these are defined as:

- Lead
- Cadmium
- Mercury
- Hexavalent Chromium
 Polyhraminatad Righanyl (RRR) flame.
- Polybrominated Biphenyl (PBB) flame retardant
- Polybrominated Diphenyl Ether (PBDE) flame retardant (including Deca BDE)
 Astice has been taken to apply a flat and and used use most the requirements of this divertime. All a

Action has been taken to ensure all standard products meet the requirements of this directive. All packing carries RoHS compliance information as conformation.

REACH

REACH (Registration, Evaluation, Authorisation and Restriction of Chemicals) is the new system for controlling chemicals in Europe and became law in the UK on 1 June 2007. Elektron Technology as a manufacturer of articles, are reliant on our supply chain to ensure that the substances/articles we use, are in compliance with the EC1907/2006, REACH Regulations.

Our articles and their packaging, based on our knowledge at this point, do not contain any of the 15 substances on the SVHC Candidate List, dated 28th October 2008, nor any of the 14 substances added to the SVHC Candidate List, dated 13th January 2010, nor Acrylamide added to the SVHC Candidate List, dated 30th March 2010, according to article 59 (1, 10) of Regulation (EC) No. 1907/2006 (REACH), in a concentration above 0.1% weight by weight.

If this situation changes we confirm that this information will be passed through the supply chain in a timely manner.