

2904375

https://www.phoenixcontact.com/gb/products/2904375

Please be informed that the data shown in this PDF document is generated from our online catalog. Please find the complete data in the user documentation. Our general terms of use for downloads are valid.



Primary-switched UNO POWER power supply for DIN rail mounting, input: 1-phase, output: 5 V DC/40 W

Product description

UNO POWER power supplies with basic functionality

Thanks to their high power density, compact UNO POWER power supplies are the ideal solution for loads up to 240 W, particularly in compact control boxes. The power supply units are available in various performance classes and overall widths. Their high degree of efficiency and low idling losses ensure a high level of energy efficiency.

Your advantages

- Flexible mounting by simply snapping onto the DIN rail
- More space in the control cabinet with up to 20 % higher power density
- · Maximum energy efficiency, thanks to over 90 % efficiency and extremely low idling losses under 0.3 W
- Outdoor installation, thanks to the wide temperature range from -25°C to +70°C

Commercial data

Item number	2904375
Packing unit	1 pc
Minimum order quantity	1 pc
Sales key	CMPU11
Product key	CMPU11
Catalog page	Page 271 (C-4-2019)
GTIN	4046356897105
Weight per piece (including packing)	249.5 g
Weight per piece (excluding packing)	210 g
Customs tariff number	85044083
Country of origin	PL



2904375

https://www.phoenixcontact.com/gb/products/2904375

Technical data

Input data

AC operation

7 to operation	
Nominal input voltage range	100 V AC 240 V AC
Input voltage range	85 V AC 264 V AC
Input voltage range AC	85 V AC 264 V AC
Voltage type of supply voltage	AC
Inrush current	< 30 A (typ.)
Inrush current integral (I ² t)	< 0.5 A ² s (typ.)
Frequency range (f _N)	50 Hz 60 Hz ±10 %
Mains buffering time	> 30 ms (120 V AC)
	> 120 ms (230 V AC)
Current consumption	typ. 0.8 A (100 V AC)
	typ. 0.4 A (240 V AC)
Nominal power consumption	97.1 VA
Protective circuit	Transient surge protection; Varistor
Power factor (cos phi)	0.49
Typical response time	<1s
Input fuse	2 A (slow-blow, internal)
Recommended breaker for input protection	6 A 16 A (Characteristics B, C, D, K)

Output data

Efficiency	typ. 84 % (120 V AC)
	typ. 85 % (230 V AC)
Output characteristic	HICCUP
Nominal output voltage	5 V DC
Nominal output current (I _N)	8 A (-25 °C 55 °C)
Derating	55 °C 70 °C (2.5%/K)
Feedback voltage resistance	< 10 V DC
Protection against overvoltage at the output (OVP)	≤ 10 V DC
Control deviation	< 1 % (change in load, static 10 % 90 %)
	< 3 % (Dynamic load change 10 % 90 %, 10 Hz)
	< 0.1 % (change in input voltage ±10 %)
Residual ripple	< 100 mV _{PP} (with nominal values)
Short-circuit-proof	yes
Output power	40 W
Maximum no-load power dissipation	< 0.3 W
Power loss nominal load max.	< 7.5 W
Rise time	< 0.5 s (U _{OUT} (10 % 90 %))
Response time	< 2 ms
Connection in parallel	yes, for redundancy and increased capacity
Connection in series	yes



2904375

https://www.phoenixcontact.com/gb/products/2904375

Connection data

Input

Connection method	Screw connection
Conductor cross section, rigid min.	0.2 mm²
Conductor cross section, rigid max.	2.5 mm²
Conductor cross section flexible min.	0.2 mm ²
Conductor cross section flexible max.	2.5 mm²
Single conductor/flexible terminal point with ferrule with plastic sleeve, min.	0.2 mm ²
Single conductor/flexible terminal point with ferrule with plastic sleeve, max.	2.5 mm ²
Single conductor/flexible terminal point with ferrule without plastic sleeve, min.	0.2 mm ²
Single conductor/flexible terminal point with ferrule without plastic sleeve, max.	2.5 mm ²
Conductor cross section AWG min.	24
Conductor cross section AWG max.	14
Stripping length	8 mm
Screw thread	M3
Tightening torque, min	0.5 Nm
Tightening torque max	0.6 Nm

Output

Connection method	Screw connection
Conductor cross section, rigid min.	0.2 mm ²
Conductor cross section, rigid max.	2.5 mm²
Conductor cross section flexible min.	0.2 mm ²
Conductor cross section flexible max.	2.5 mm²
Single conductor/flexible terminal point with ferrule with plastic sleeve, min.	0.2 mm ²
Single conductor/flexible terminal point with ferrule with plastic sleeve, max.	2.5 mm ²
Single conductor/flexible terminal point with ferrule without plastic sleeve, min.	0.2 mm ²
Single conductor/flexible terminal point with ferrule without plastic sleeve, max.	2.5 mm²
Conductor cross section AWG min.	24
Conductor cross section AWG max.	14
Stripping length	8 mm
Screw thread	M3
Tightening torque, min	0.5 Nm
Tightening torque max	0.6 Nm

Signaling

Types of signaling	LED
71 0 0	



2904375

https://www.phoenixcontact.com/gb/products/2904375

Electrical properties

Number of phases	1.00
Insulation voltage input/output	4 kV AC (type test)
	3 kV AC (routine test)

Product properties

Product type	Power supply
Product family	UNO POWER
MTBF (IEC 61709, SN 29500)	> 1201000 h (40 °C)

Insulation characteristics

insulation characteristics	
Protection class	II (in closed control cabinet)
Degree of pollution	2

Dimensions

Width	35 mm
Height	90 mm
Depth	84 mm

Installation dimensions

Installation distance right/left	0 mm / 0 mm
Installation distance top/bottom	30 mm / 30 mm

Mounting

Mounting type	DIN rail mounting
Assembly instructions	alignable: 0 mm horizontally, 30 mm vertically
Mounting position	horizontal DIN rail NS 35, EN 60715
With protective coating	No

Material specifications

Flammability rating according to UL 94 (housing / terminal blocks)	V0
Housing material	Plastic
Foot latch material	POM (Polyoxymethylene)
Housing material	Polycarbonate

Environmental and real-life conditions

Ambient conditions

Degree of protection	IP20
Ambient temperature (operation)	-25 °C 70 °C (> 55 °C Derating: 2.5 %/K)
Ambient temperature (storage/transport)	-40 °C 85 °C
Climatic class	3K22 (in accordance with EN 60721-3-3)
Max. permissible relative humidity (operation)	≤ 95 % (at 25 °C, non-condensing)
Shock	18 ms, 30g, in each space direction (according to IEC 60068-2-27)



2904375

https://www.phoenixcontact.com/gb/products/2904375

Vibration (operation)	< 15 Hz, amplitude ±2.5 mm (according to IEC 60068-2-6)
	15 Hz 150 Hz, 2.3g, 90 min.
andards and regulations	
Standard – Electronic equipment for use in electrical power installations and their assembly into electrical power installations	EN 50178/VDE 0160 (PELV)
Standard – Limitation of mains harmonic currents	EN 61000-3-2
Standard - Electrical safety	IEC 62368-1 (SELV)
Standard – Safety extra-low voltage	IEC 62368-1 (SELV) und EN 60204-1 (PELV)
Standard - Safe isolation	DIN VDE 0100-410
Standard - Safety of transformers	EN 61558-2-16
Approval - requirement of the semiconductor industry with regard to mains voltage dips	EN 61000-4-11
provals	
CSA	CAN/CSA-C22.2 No. 60950-1-07
	CSA-C22.2 No. 107.1-01
	CAN/CSA-C22.2 No. 213 Class I, Division 2, Groups A, B, C, D T4A (Hazardous Location)
UL approvals	UL/C-UL listed UL 508
	UL/C-UL Listed ANSI/ISA-12.12.01 Class I, Division 2, Groups AB, C, D T4A (Hazardous Location)
	UL/C-UL Recognized UL 60950-1
Conformity/Approvals	
SIL in accordance with IEC 61508	0
∕IC data	
Low Voltage Directive	Conformance with Low Voltage Directive 2014/35/EC
EMC requirements for noise emission	EN 61000-6-3
	EN 61000-6-4
EMC requirements for noise immunity	EN 61000-6-1
	EN 61000-6-2
Electromagnetic compatibility	Conformance with EMC Directive 2014/30/EU
Electrostatic discharge	
Standards/regulations	EN 61000-4-2
Electrostatic discharge	
Contact discharge	6 kV (Test Level 3)
Discharge in air	8 kV (Test Level 3)
Comments	Criterion B
Electromagnetic HF field	
Standards/regulations	EN 61000-4-3
Electromagnetic HF field	
Frequency range	80 MHz 1 GHz



2904375

https://www.phoenixcontact.com/gb/products/2904375

Test field strength	10 V/m (Test Level 3)
Frequency range	1 GHz 6 GHz
Test field strength	10 V/m (Test Level 3)
Comments	Criterion A
- ast transients (burst)	
Standards/regulations	EN 61000-4-4
Fast transients (burst)	
Input	4 kV (Test Level 4 - asymmetrical)
Output	2 kV (Test Level 3 - asymmetrical)
Comments	Criterion B
Surge voltage load (surge) Standards/regulations	EN 61000-4-5
Input	2 kV (Test Level 3 - symmetrical)
inpat	4 kV (Test Level 4 - asymmetrical)
Output	1 kV (Test Level 2 - symmetrical)
Output	2 kV (Test Level 3 - asymmetrical)
Comments	Criterion B
Comments	Official D
Conducted interference	
Standards/regulations	EN 61000-4-6
Conducted interference	
Input/Output	
III DUL OULDUL	asymmetrical
	asymmetrical 0.15 MHz 80 MHz
Frequency range Comments	
Frequency range Comments	0.15 MHz 80 MHz Criterion A
Frequency range Comments Voltage	0.15 MHz 80 MHz
Frequency range Comments Voltage	0.15 MHz 80 MHz Criterion A 10 V (Test Level 3)
Frequency range Comments Voltage /oltage dips Standards/regulations	0.15 MHz 80 MHz Criterion A 10 V (Test Level 3) EN 61000-4-11
Frequency range Comments Voltage Voltage dips Standards/regulations Voltage	0.15 MHz 80 MHz Criterion A 10 V (Test Level 3) EN 61000-4-11 230 V AC
Frequency range Comments Voltage Voltage dips Standards/regulations Voltage Frequency	0.15 MHz 80 MHz Criterion A 10 V (Test Level 3) EN 61000-4-11 230 V AC 50 Hz
Frequency range Comments Voltage Voltage dips Standards/regulations Voltage Frequency Voltage dip	0.15 MHz 80 MHz Criterion A 10 V (Test Level 3) EN 61000-4-11 230 V AC 50 Hz 70 %
Frequency range Comments Voltage Voltage dips Standards/regulations Voltage Frequency Voltage dip Number of periods	0.15 MHz 80 MHz Criterion A 10 V (Test Level 3) EN 61000-4-11 230 V AC 50 Hz 70 % 25 periods
Frequency range Comments Voltage Voltage dips Standards/regulations Voltage Frequency Voltage dip	0.15 MHz 80 MHz Criterion A 10 V (Test Level 3) EN 61000-4-11 230 V AC 50 Hz 70 %
Frequency range Comments Voltage Voltage dips Standards/regulations Voltage Frequency Voltage dip Number of periods	0.15 MHz 80 MHz Criterion A 10 V (Test Level 3) EN 61000-4-11 230 V AC 50 Hz 70 % 25 periods
Frequency range Comments Voltage Voltage dips Standards/regulations Voltage Frequency Voltage dip Number of periods Additional text	0.15 MHz 80 MHz Criterion A 10 V (Test Level 3) EN 61000-4-11 230 V AC 50 Hz 70 % 25 periods Class 3
Frequency range Comments Voltage Voltage dips Standards/regulations Voltage Frequency Voltage dip Number of periods Additional text Comments	0.15 MHz 80 MHz Criterion A 10 V (Test Level 3) EN 61000-4-11 230 V AC 50 Hz 70 % 25 periods Class 3 Criterion A
Frequency range Comments Voltage Voltage dips Standards/regulations Voltage Frequency Voltage dip Number of periods Additional text Comments Voltage dip	0.15 MHz 80 MHz Criterion A 10 V (Test Level 3) EN 61000-4-11 230 V AC 50 Hz 70 % 25 periods Class 3 Criterion A 40 %
Frequency range Comments Voltage Voltage dips Standards/regulations Voltage Frequency Voltage dip Number of periods Additional text Comments Voltage dip Number of periods	0.15 MHz 80 MHz Criterion A 10 V (Test Level 3) EN 61000-4-11 230 V AC 50 Hz 70 % 25 periods Class 3 Criterion A 40 % 10 periods
Frequency range Comments Voltage Voltage dips Standards/regulations Voltage Frequency Voltage dip Number of periods Additional text Comments Voltage dip Number of periods Additional text Additional text Additional text Additional text	0.15 MHz 80 MHz Criterion A 10 V (Test Level 3) EN 61000-4-11 230 V AC 50 Hz 70 % 25 periods Class 3 Criterion A 40 % 10 periods Class 3
Frequency range Comments Voltage Voltage dips Standards/regulations Voltage Frequency Voltage dip Number of periods Additional text Comments Voltage dip Number of periods Additional text Comments Comments Voltage dip Number of periods Additional text Comments Comments	0.15 MHz 80 MHz Criterion A 10 V (Test Level 3) EN 61000-4-11 230 V AC 50 Hz 70 % 25 periods Class 3 Criterion A 40 % 10 periods Class 3 Criterion B
Frequency range Comments Voltage Voltage dips Standards/regulations Voltage Frequency Voltage dip Number of periods Additional text Comments Voltage dip	0.15 MHz 80 MHz Criterion A 10 V (Test Level 3) EN 61000-4-11 230 V AC 50 Hz 70 % 25 periods Class 3 Criterion A 40 % 10 periods Class 3 Criterion B 0 %



2904375

https://www.phoenixcontact.com/gb/products/2904375

Emitted interference

Standards/regulations	EN 61000-6-3
Radio interference voltage in acc. with EN 55011	EN 55011 (EN 55022) Class B, area of application: Industry and residential
Emitted radio interference in acc. with EN 55011	EN 55011 (EN 55022) Class B, area of application: Industry and residential
Criteria	
Criterion A	Normal operating behavior within the specified limits.
Criterion B	Temporary impairment to operational behavior that is corrected by the device itself.

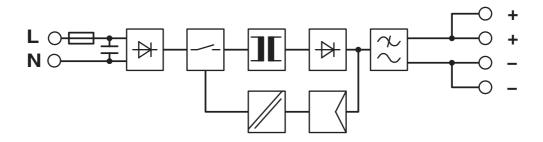


2904375

https://www.phoenixcontact.com/gb/products/2904375

Drawings

Block diagram





2904375

https://www.phoenixcontact.com/gb/products/2904375

Approvals

To download certificates, visit the product detail page: https://www.phoenixcontact.com/gb/products/2904375



cUL Recognized

Approval ID: FILE E 214596



UL RecognizedApproval ID: FILE E 214596



IECEE CB Scheme

Approval ID: DK-35014-UL



EAC

Approval ID: EAC-Zulassung



EAC

Approval ID: EAC-Zulassung



UL Listed

Approval ID: FILE E 123528



cUL Listed

Approval ID: FILE E 123528



UL Recognized

Approval ID: FILE E 214596



IECEE CB Scheme

Approval ID: DK-35014-UL



cUL Recognized

Approval ID: FILE E 214596



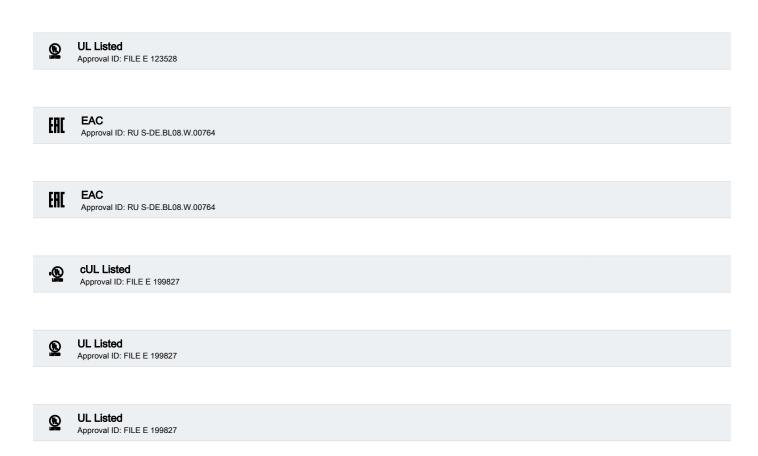
cUL Listed

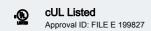
Approval ID: FILE E 123528



2904375

https://www.phoenixcontact.com/gb/products/2904375







2904375

https://www.phoenixcontact.com/gb/products/2904375

Classifications

UNSPSC 21.0

ECLASS

ECLASS-11.0	27040701
ECLASS-13.0	27040701
ECLASS-12.0	27040701
ETIM	
ETIM 8.0	EC002540
UNSPSC	

39121000



2904375

https://www.phoenixcontact.com/gb/products/2904375

Environmental product compliance

REACh SVHC	Lead 7439-92-1
China RoHS	Environmentally Friendly Use Period = 25;
	For information on hazardous substances, refer to the manufacturer's declaration available under "Downloads"



2904375

https://www.phoenixcontact.com/gb/products/2904375

Accessories

UNO-DIODE/5-24DC/2X10/1X20 - Redundancy module

2905489

https://www.phoenixcontact.com/gb/products/2905489



Redundancy module, 5 V - 24 V DC, 2 x 10 A, 1 x 20 A.

PLT-SEC-T3-230-FM-UT - Type 3 surge protection device

2907919

https://www.phoenixcontact.com/gb/products/2907919



Type 2/3 surge protection, consisting of protective plug and base element with screw connection. For single-phase power supply network with integrated status indicator and remote signaling. Nominal voltage: 230 V AC/DC



2904375

https://www.phoenixcontact.com/gb/products/2904375

PLT-SEC-T3-24-FM-UT - Type 3 surge protection device

2907916

https://www.phoenixcontact.com/gb/products/2907916



Type 3 surge protection, consisting of protective plug and base element, with integrated status indicator and remote signaling for single-phase power supply networks. Nominal voltage: 24 V AC/DC

Phoenix Contact 2023 © - all rights reserved https://www.phoenixcontact.com

PHOENIX CONTACT Ltd Halesfield 13, Telford Shropshire, TF7 4PG 01952 681700 info@phoenixcontact.co.uk