

Bulgin's broad line of pushbutton switches are available in various sizes and configurations. This includes a variety of illumination and terminal options as well as several with high inductive power ratings suitable for motor driven applications. These switches can be found in many markets including home appliances, commercial, medical, audio and security.

- Miniature, round and rectangular push button switches available
- Ratings up to 16A, 250V ac 12(12)A 250V ac rating also available
- Latching and momentary actions
- Choice of actuators (custom option also available)
- O Square and Round Mounting Styles



8(8)A 250Vac & 12(12)A 250Vac





Key Features

- Miniature push button
- O 8A Inductive current rating
- Ratings up to 12(12)A, 250V ac (H suffix)
- O Illuminated and nonilluminated
- O Single and double pole
- Latching and momentary
- Slotted actuator for custom buttons

- Industry standard panel cutout
- O BioCote antimicrobial option
- O Panel cut out: 19.3 x 12.9

Approvals and specifications

16(4)A 250Vac T85, 1E4 (10,000 Operations) 12(12)A 250Vac T105, 1E4 (10,000 Operations) 8(8)A 250Vac T105, 5E4 (50,000 Operations) 6(6)A 250Vac T125, 5E4 (50,000 Operations)

% 8350, 8351, 8353, 8354 12A 250Vac DP, 250Vac 1hp, 125Vac 1/2hp

> 8300, 8301, 8303, 8304 13A 250Vac SP, 250Vac 1hp, 125Vac 1/2hp

UL 85°C, file E45221, CSA file LR10990

In house test:

10(10)A 250Vac-Indicative rating only

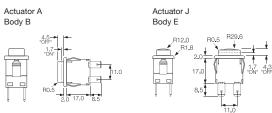
BioCote antimicrobial additive. Independently verified to ISO22196:2007.

3mm contact gap.

Terminal	Function	Actuator	Body Code	Body Colour
С	2 Approvals & ratings vary with function 3 Single pole switches use terminals 1 & 2 (& 3)		Panel cut-out ** Bezel	
6.3 × 0.8	8300 Single Pole ON - OFF	A Standard actuator	B Standard body	B Black
	8301 Single Pole ON - OFF (momentary ON)	H Slotted for custom caps	12.0	W White
A.8 x 0.8 As "H" but right angle 4.8 x 0.8	8303 Single Pole ON - OFF With Light	Slots for snap-in buttons C Square actuator	Softline style body with radiused bezel	
	8304 Single Pole ON - OFF (momentary ON) with light	E	Cut-outs must be punched in the direction of insertion	
K	8350 Double pole ON - OFF	Radiused actuator	Dimensions for snap-in fixing Panel thickness Dimension X	
15 2.8 x 0.8	8351 Double pole ON - OFF (momentary ON)	F Small round actuator	0.75-1.24 19.1/19.2 1.25-1.99 19.3/19.4 2.00-3.00 19.7/19.8 X and V PCB terminals.	
т.	8353 Double pole ON - OFF (momentary ON) with light	J Smooth curved actuator	Additional dummy terminals may be supplied for extra support.	
2.6 0 7.0 1.5 Solder	8354 Double pole ON - OFF (momentary ON) with light	M		
x v	8355 Single pole ON - OFF Isolated light - switched	D		
4.5 7.0 7.0 14.3 A.7 Ctrs POB 0.8 Sq Dual pin PCB (Call sales for mounting dims)	8356 Single pole ON - OFF Isolated light - unswitched C, E & M actuators only	Large round actuator		



Dimensions



Examples









፱ H8350AB - - -፱ T8350AB - - -

⊞ H8353JE - - -⊞ T8353JE - - -

☐ H8353EB - - -☐ T8353EB - - -

ਚ H8353CB - - -ਚ T8353CB - - -

Actuator Colour	Lamp Voltage	Legend	Legend Colour	Options	Biocote
LIT					
A Amber	– None			H 12(12)A 250Vac switch rating Finish Matt finish standard except on J and D	B Biocote
C Clear	2 125V Neon			actuators which are gloss Colour Call sales for custom colours A full range is available for large orders	
G Green	3 250V Neon			Legend printing Select from the examples or call sales for custom legends.	
R Red	7 12V Filament			Special buttons Some of the many options are shown Call sales for the full range	
UNLIT	8 24V Filament			L167 Protective cover	
B Black				Snaps on to switch bodies fitted with "A" or "J" style actuators, this reduces panel thickness by 0.8mm	
R Red				BioCote Antimicrobial Additive Moulded components have antimicrobial	
W White				properties using BioCote silver ion technology.	

8(8)A 250Vac & 12(12)A 250Vac





Key Features

- O Miniature push button
- 8A Inductive current rating
- Ratings up to 12(12)A, 250V ac (H suffix)
- Without button
- O Sub panel mount
- O Push on, solder or PCB terminals
- Latching and momentary

Approvals and specifications

16(4)A 250Vac T85, 1E4 (10,000 Operations)
 12(12)A 250Vac T105, 1E4 (10,000 Operations)
 8(8)A 250Vac T105, 5E4 (50,000 Operations)
 6(6)A 250Vac T125, 5E4 (50,000 Operations)

12A 250Vac 250Vac 1hp, 125Vac 1/2hp **%1** UL 85°C, file E45221, CSA file LR10990

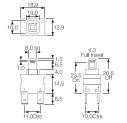
3mm contact gap.

Terminal	Function	Actuator	Body Code
C (10.1)	Approvals & ratings vary with function Single pole switches use terminals 1 & 2 (& 3) 8200 Single Pole ON - OFF	A Standard actuator for snap-on custom adaptors	A Standard body
As +1 Dut right angle 4.8 x 0.8	8201 Single Pole ON - OFF	Flat top actuator	C As standard body but with side support peg for use with M PCB terminals
2.6 1 8.5 2.8 × 0.8	ON - OFF (momentary ON)	Examples of possible actuation methods Using a Snap on adaptor	X and VPCB terminals. Additional dummy terminals may be supplied for extra support.
7.0 V 2.6	8250 Double Pole ON - OFF	Using a Hinged Actuator	
X 4.5	8251 Double Pole ON - OFF (momentary ON)		

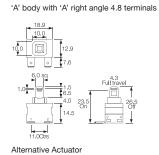


Dimensions

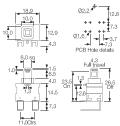
'A' body with 'H' 4.8 terminals

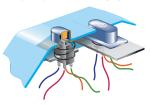


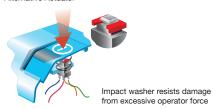
Example of possible mounting styles



'C' body with 'M' right angle PCB terminals







Examples



C8250AA - - - with impact washer M1226



X8201AA - - -



K8200AA - - -



A8200AA - - -



□M8200AC - - -



Example of M8200AC

16A 250Vac





Key Features

- Round and rectangular push button switches
- C Ratings up to 16A, 250V ac
- Latching and momentary
- O Illuminated & non-illuminated
- Matching indicators
- O Low profile version
- O Panel cut outs: 25.0 dia 27.2 x 22.3

Approvals and specifications

16(4)A 250Vac T125 8(8)A 250Vac T85

NS UL CSA 16A Non Ind, 250Vac 1hp, 125Vac 1/2hp UL 65°C, file no. E45221, CSA file no. LR10990

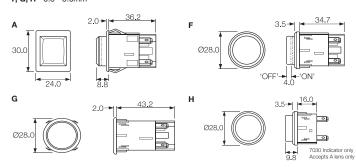
3mm contact gap.

Terminal	Function	Actuator	Body Code
C	Approvals & ratings vary with function Single Pole ON - OFF 7001 Single Pole (momentary) ON - OFF	A Round actuator shown in F body Po21.1 Po3.7 A Round actuator shown in G body	Panel cut-outs F H G Body types fit either cut-out 25.0/25.2
H 9,1	7003 Single Pole (with light) ON - OFF 7004 Single Pole (momentary) with light ON - OFF 7050 Double Pole ON - OFF 7051 Double Pole with light ON - OFF	B Round actuator - medium shown in F body C Round actuator - long shown in F body D Round actuator - sub panel mount	A 27.2 27.3 22.3/22.4 Cut-outs must be punched in the direction of insertion
	7053 Double pole with light ON - OFF 7054 Double pole (momentary ON) with light ON - OFF 7030 Indicator %1.© UL E63363 CSA LR29381	S Rectangular actuator Shown in "A" body N/A for 7030	



Dimensions

Panel thickness: A - 0.8 - 2.5mm F, G, H - 0.8 - 5.0mm



Examples









C7000AF - - -

☐ C7003AF - - -

Body Colour	Actuator Colour	Lamp Voltage	Legend	Legend Colour	Options
	LIT				Finish Matt finish is standard on bodies.
В	Α				Gloss finish is standard on actuators.
Black	Amber	None			Colour Call sales for custom colours. A full range is available for large orders.
W	С	2			Legend printing
White	Clear	125V Neon			A wide range is available or call sales for custom legends.
	G	3			Lamp voltage Call sales for details of available voltages.
	Green	250V Neon			Weatherproof housing (E) Additional housing which fits round body switches with an oversize housing with a
	R	7			clear silicone cover designed to IP65.
	Red	12V Filament			Mounting hole dia: 38.0mm
		8			
	UNLIT	24V Filament			
	В				
	Black				
	R				
	Red				
	w				
	White				





Key Features

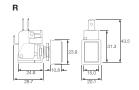
- Snap action switches
- Ratings up to 16A, 250Vac
- O Round and rectangular buttons

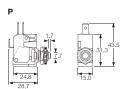
Approvals and specifications

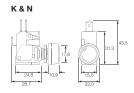
% 16A 125/250Vac 3/4hp T85 50E3 125V 1/2 HP, 250V 3/4 HP, 0.4A 125Vdc, 0.2A 250Vdc

Approvals apply to switch mechanism only. μ contact gap.

Dimensions







Terminal	Function	Actuator	Body Code	Options
12.0	0911 (momentary) ON - ON	R Rectangular bezel P Short K with satin chrome bezel N with nylon bezel	Panel Cut-out Panel thickness Both nuts 2.5mm No backnut 4.0mm	Call factory for custom colours

0916 - 0920 Push Button Switches

0.5A 250Vac









Key Features

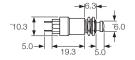
- O Self wiping contacts
- O Slow make & break
- Momentary action
- Choice of switch circuits
- Choice of actuators

Approvals and specifications

In house test: 0.5A 250Vac T85 — Indicative rating only

Dimensions

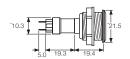
Dimensions (mm) Nylon S and L actuators





Neck thread - 40 TPI Whit. Actuator travel - 2.5 max

Stainless steel V actuator



Neck thread - 26 TPI Whit. Actuator travel - 2.5 max

Terminal	Function	Actuator	Body Code	Options
3.3 5.0 5.0 1.2 Solder	O916 Black base SP ON - OFF (momentary) O917 50V only Brown base SP ON - OFF (momentary 1 side) O918 White base SP ON - OFF (momentary OFF) O919 Black base DP ON - OFF (momentary 1 side) O920 White base DP ON - OFF (momentary 1 side)	S Small Actuator L Large Actuator V Vandal Resistant IP66 Flattop Stainless Steel	Panel Cut-out (L & S Actuators) Panel thickness Both nuts - 2.5mm No Backnut - 4.0 Panel Cut-out (Stainles Steel V Actuator) Panel thickness - 8.0mm	Finish Gloss finish for L and S actuators. Colour Call sales for custom colours. A full range is available for large orders.